



#### CONTENTS

Interior design	10
Leather and fabrics	26
Technical features	28
Floor plans	32
Passion	34

Get the complete overview!

Some of the illustrations in this brochure are accompanied by a QR code. For an interactive, 360-degree view on a smartphone or a tablet, simply scan the code with a QR code reader.



#### POWERFUL. AND FULL OF IMPRESSIVE IDEAS.

Feel the pure freedom. The Cruiser stands out thanks to its unbridled power and the highest functionality. There is a choice of seven floor plans on four chassis: Iveco Daily, Iveco Eurocargo, MAN TGL and now, for the first time, the Mercedes-Benz Atego. A high seating position provides optimum all-round visibility, thus increasing safety on the road. Additional distinguishing features of the Cruiser are its absolute strength in winter, four exceptionally comfortable beds and an intelligent storage-space concept.








6 | Cruiser




# GENEROUS IN BOTH COMFORT AND FURNISHINGS.

The living room. Treat yourself to a trip without giving up a single convenience, in the spacious and elegant living environment, equipped with high-quality Cherry Fineline look furniture. In addition, there's the newly developed Soft-walk flooring, which offers the highest levels of walking comfort accompanied by optimum insulation. It's as comfortable as your own home, wherever you are.










## INFINITELY VARIABLE, INFINITE STORAGE SPACE.

The kitchen. Creative cuisine involves variety – even on the road. Adaptability is therefore the defining element in the kitchen: perfectly integrated kitchen tools and an intelligent storage-space concept provide complete independence on the road. On the Iveco chassis, the Cruiser is equipped with Corisan worktops, whilst on the MAN and Mercedes-Benz it is equipped with mineral worktops.











SIZE GUARANTEES INDEPENDENCE.

**The bathroom.** The Cruiser also makes quite an impression with its premium bathroom with high-quality and spacious furnishings. Depending on the floor plan, the shower and toilet can be integrated or kept separate. The fresh-water tank and the grey-water tank are more than adequate in size.



18 | Cruiser









# RELAX AND ENJOY COMPLETE FREEDOM.

The sleeping area. The alcove is the favourite place for children in a motorhome – in the Cruiser, that's also true for adults: the interior height of 70 centimetres creates a surprising amount of headroom. The rear bed and the alcove double bed are equipped with the Concorde comfort mattress system. And if you get out of any of these beds at night, the optional underfloor heating throughout the entire interior floor will ensure than you don't get cold feet.





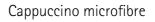
## EXPRESSIVE IN ITS INTERIOR QUALITIES.

Leather and fabrics. Choose from various leather and microfibre covers; a few examples of these can be seen on the right-hand side. All materials are meticulously manufactured in selected workshops, adhering to Concorde's strict quality requirements. To allow them to retain their typical qualities during their long life on the road, they undergo an innovative waterproofing process: our microfibre materials are equipped with ConLotus, whilst our leathers are equipped with the anti-soiling Aquaderm X-Shield. Dirt does not stick, liquid simply rolls off, and the feel and suppleness are preserved.





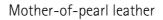






Sandstone leather





Sandstone microfibre




Tortora leather



Stonegrey leather


#### SIMPLY WONDERFULLY THOUGHT THROUGH. TECHNOLOGY AND OTHER FEATURES.

- A Rear bed with sprung base. In this modern sleep concept, a refined sprung base replaces the previously used slatted frame. The high-quality cold-foam mattress and the adjustable headrest also ensure a particularly comfortable night's sleep. The rear bed with sprung base is also part of the standard equipment in the Cruiser.
- **B** Mastervolt. The Mastervolt battery-management system monitors the charging cycles of the batteries, ensures a perfect utilisation of the storage capacity and prevents deep discharge. In the event of a weak mains connection, the Mastervolt system supports the land-based power. It can be controlled using a clear operating element with a battery monitor, and is available for all Concorde motorhomes.
- **C** Garage doors. From the 2014 model year, all Concorde motorhomes will be equipped with garage doors as standard. Unlike the previously used garage flaps, these also allow partial opening. They provide optimum insulation thanks to their thermal separation.











- D Service flaps. The new service flaps on Concorde motorhomes make the intermediate floors perfectly accessible. This makes loading and unloading this cross-cut storage space, even with bulky objects such as camping furniture, significantly easier.
- E Alde hot-water and gas central heating. Hot-water and gas heating from Alde heats the vehicle consistently and thus maintains the natural air humidity. The temperature can be controlled individually using the thermostat as well as a timer. This doesn't stir up dust like conventional blower heaters do. The boiler is equipped with electronic heating cartridges which can either be used separately or in combination with liquid gas. An Alde system has a duct shut-off and an integrated hot-water boiler which supplies all tapping points. It is included in the standard equipment for all Concorde motorhomes.
- F Truma air-conditioning system. For perfect air conditioning, the Cruiser, upon request, can be equipped with a 2400 W Truma air-conditioning system. The system is installed in the raised floor and can be controlled conveniently using an infrared remote control. What's more, Concorde is the first company in the motorhome industry that has the **Premium Comfort Climate Label** from Truma. It distinguishes us for offering our customers the highest levels of cooling comfort.

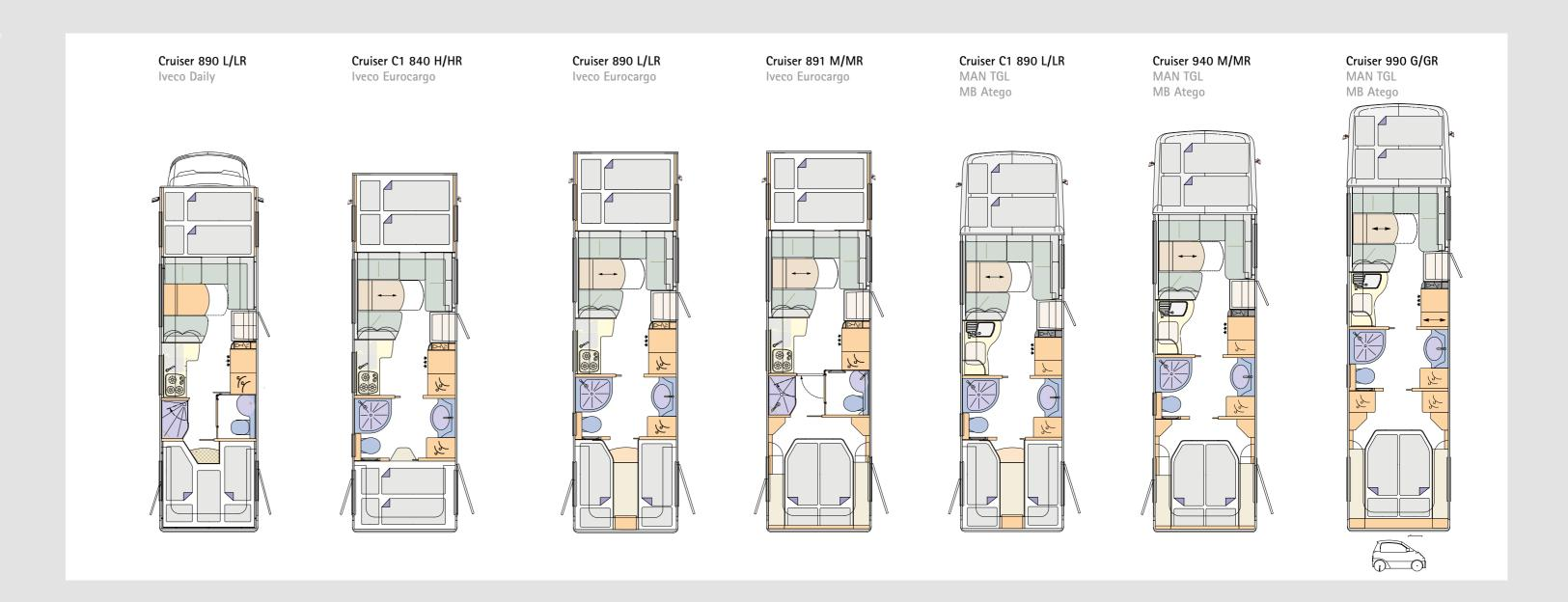


30 | Cruiser

# VARIETY THAT IS ADAPTED TO YOUR NEEDS.

The floor plans. Four chassis, two weight classes:

in the Iveco Daily and the Eurocargo, the maximum permissible laden weight is under 7.5 t, whilst this extends to 12 t in the MAN TGL and Mercedes-Benz Atego. There is a total of seven different floor plans with four bed options and two bathroom options to choose from.



#### OUR DRIVE FOR YOUR PASSION.

The essence of mobile travel. Concorde is committed to the concept of quality craftsmanship. We manufacture motorhomes of the highest quality for the highest demands. Every vehicle is unique, every vehicle is a masterpiece, classically hand-crafted in a traditional Franconian company, with unwavering passion, enthusiasm and inspiration. Because a passion for motorhomes is what unites the people at Concorde. And it is that which unites us with you.







"We work in eight areas of expertise in the production department.


Every day, we step up to the claim of manufacturing absolutely top-class vehicles and constantly becoming that little bit better."

Martin Rosenbaum
Head of production

34 | Concorde | 35







"We construct motorhomes for people with a passion for motorhomes. We have designed many things for everything up to the completion of such a vehicle. But we've also discarded just as much. After all, only the best ideas will do."

Hermann Kaiser
Head of development





"In the service department, we provide straightforward assistance and solve problems quickly. Only the customer can decide whether we have done a good job. We are only completely satisfied with our own performance when the customer is."

Armin Dietz

Head of customer service







38 | Concorde | 39



Concorde Reisemobile GmbH

Concorde-Straße 2-4, D-96132 Schlüsselfeld-Aschbach

Tel.: +49 (0) 9555 9225-0, Fax: +49 (0) 9555 9225-44

Web: www.concorde.eu, E-Mail: info@concorde.eu

GB\_Cruiser\_Stand 08/2013